## ScviLux 🛠

## CI55 Series 5.08mm(.200") Wire to Board Connectors

- $\odot$  Housing with locking ramp
- O Header with locking wall
- © Can be used with CI51 crimp clip terminal
- ◎ Insulator: Nylon 66 UL 94V-2, Color Nature
- O With Tin plated 1.14mm square pin
- Terminal: Tin plated Brass

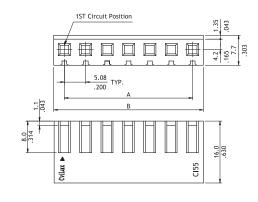


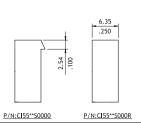




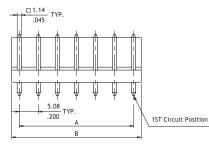


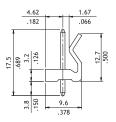


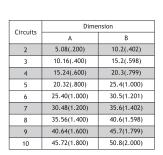


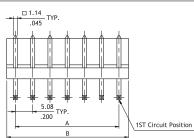


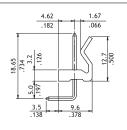
Circuits	Dimension	
	A	В
2	5.08(.200)	10.1(.398)
3	10.16(.400)	15.2(.598)
4	15.24(.600)	20.5(.807)
5	20.32(.800)	25.3(.996)
6	25.40(1.00)	30.6(1.205)
7	30.48(1.20)	35.5(1.398)
8	35.56(1.40)	40.8(1.606)
9	40.64(1.60)	45.6(1.795)
10	45.72(1.80)	50.7(1.996)













Recommended PCB Layout

