

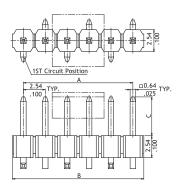
## CH31 Series 2.54mm(.100") Single Row SMT Pin Headers

Mate with CB33, CB37 and CB39 series

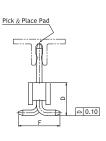













Option	Pin Dimension		
Code	С	D	E
00	6.0(.236)	3.81(.150)	4.8(.189)
01	3.5(.138)	7.80(.307)	4.8(.189)







## Ordering Code















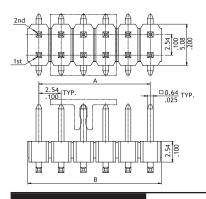


- (1) Series No.
- 2 No. of Circuits: 02 to 40
- 3 Plating Code:2 = Gold flash over Nickel
- 4 Tail Style: M = SMT Type
- 5 Insulator Material & Color: 1 = Nylon 6T, Color Black

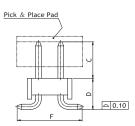
- 6 Other Options: 00 = Standard
  - \*See option consult manufacturer
  - \*Consult manufacturer for customized pin length
- Packing Options: 00 = Without Pick & Place Pad(Tube) 0P = With Pick & Pick Place Pad(Tape & Reel)
- 8 Process: -NH = For Lead Free soldering process and Halogen-Free

## CH81 Series 2.54mm(.100") Dual Row SMT Pin Headers


Mate with CB33, CB37 and CB39 series



A = 2.54x No. of Spaces B = A + 2.36



	Option Code	Pin Dimension			
		С	D	E	
	00	8.80(.346)	3.4(.134)	7.4(.291)	
	01	6.0(.236)	3.4(.134)	7.4(.291)	
	02	6.0(.236)	3.81(.150)	7.4(.291)	







## Ordering Code

CH8 1

(1)

(2)

8 0



2



1

M









1 Series No.

- 2 No. of Circuits: 04 to 80
- 3 Plating Code: 2 = Gold flash over Nickel
- (4) Tail Style: M= Straight SMT Type
- (5) Insulator Material & Color: 1 = Nylon 6T, Color Black

- 6 Other Options: 00 = Standard
  - \*See option code table
  - \*Consult manufacturer for customized pin length
- 7 Packing Options: 00 = Without Pick & Place Pad (Tube)
  - 0P = With Pick & Place Pad (Tape & Reel)

(8)

8 Process: -NH = For Lead Free soldering process and Halogen-Free