D-SUB CONNECTORS



CD05 Series High Density Right Angle DIP Solder D-Sub

- Mate with high density D-Sub
- With metal shell and solder contacts
- Riveted ground hooks or tab options







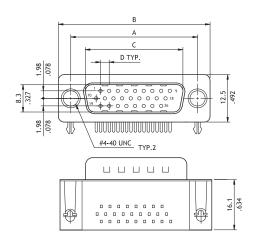






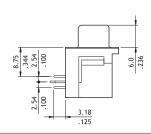


P/N CD05**P*1**

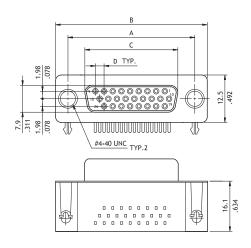


Plug Connector

| Circuits | Dimension | | | | |
|----------|--------------|-------------|--------------|------------|--|
| | Α | В | С | D | |
| 15 | 25.0(.984) | 30.8(1.213) | 16.92(.666) | 2.29(.090) | |
| 26 | 33.32(1.312) | 39.2(1.543) | 25.25(.994) | 2.29(.090) | |
| 44 | 47.04(1.852) | 53.1(2.091) | 38.96(1.534) | 2.29(.090) | |

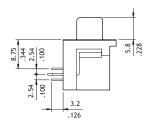


P/N CD05**S*1**



Receptacle connector

| | Circuits | Dimension | | | | |
|----------|----------|--------------|-------------|-------------|------------|--|
| Circuits | Circuits | А | В | С | D | |
| Γ | 15 | 25.0(.984) | 30.8(1.213) | 16.3(.642) | 2.29(.090) | |
| Γ | 26 | 33.32(1.312) | 39.2(1.543) | 24.6(.969) | 2.29(.090) | |
| | 44 | 47.04(1.852) | 53.1(2.091) | 38.3(1.508) | 2.29(.090) | |



Ordering Code









2





① Series No.

- 2 No. of Circuits: 15, 26, 44
- ③ Connector Type: P = Plug, S = Receptacle
- 4 Plating Option: 2 = Gold flash over Nickel

A = Selective Gold flash over Nickel

*Optional plating available but MOQ requested

5 Insulator Color: 1 = Black

*Optional insulator color consult manufacturer

6 Other Options:

- F0 = Riveted ground hooks with #4-40 UNC Open (Standard)
- I0 = Riveted ground tabs thread #4-40 UNC Open and ground tabs with ϕ 3.2mm holes
- J0 = Assmebly ground hooks by #4-40 UNC Hex screws
- G0 = Riveted ground hooks pre-loaded #4-40 UNC Hex screws

*Special options consult manufacturer