

## **CD53 Series Straight DIP Solder D-Sub**

- Mate with standard D-Sub
- With metal shell and solder contacts
- Riveted Hex nuts options available



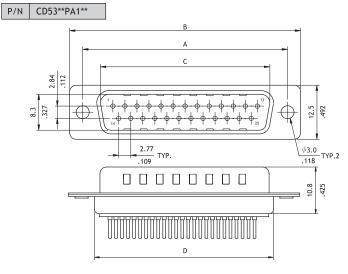






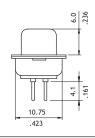




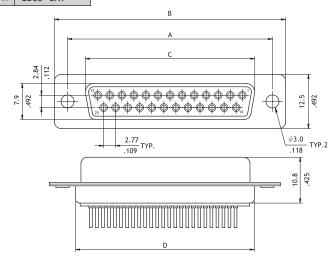


#### Plug Connector

Circuits	Dimension				
	Α	В	С	D	
9	25.0(.984)	30.8(1.213)	16.92(.666)	19.2(.756)	
15	33.32(1.312)	39.2(1.543)	25.25(.994)	27.7(1.091)	
25	47.04(1.852)	53.1(2.091)	38.96(1.534)	41.1(1.618)	
37	63.5(2.500)	69.4(2.732)	55.42(2.182)	57.3(2.256)	

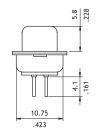






### Receptacle Connector

Circuits	Dimension			
	Α	В	С	D
9	25.0(.984)	30.8(1.213)	16.3(.642)	19.2(.756)
15	33.32(1.312)	39.2(1.543)	24.6(.969)	27.7(1.091)
25	47.04(1.852)	53.1(2.091)	38.3(1.508)	41.1(1.618)
37	63.5(2.500)	69.4(2.732)	54.8(2.157)	57.3(2.256)



### Ordering Code









2





0 0

# ① Series No.

- 2 No. of Circuits: 09, 15, 25, 37
- 3 Connector Type: P = Plug (Male)

S = Receptacle (Female)

4 Plating Option:

2 = Gold flash over Nickel

A = Selective Gold flash over Nickel

\*Optional plating available but MOQ requested

- 5 Insulator Color: 1 = Black
  - \*Optional insulator color consult manufacturer
- 6 Other Options:

00 = With  $\phi$  3.05mm holes on shell (Standard)

B0 = Riveted #4-40 UNC Open nuts on Front shell

C0 = Riveted #4-40 UNC Open nuts on Rear shell

D0 = Riveted #4-40 UNC Ground stand-off on Rear shell

\*Special options consult manufacturer